

Public Utilities Commission

A REPORT ON TELECOMMUNICATIONS COMPANIES' OPERATIONS

FOR THE YEAR 2014

Table of Contents

2014 Summary	3
South Dakota Telecommunications Association ILEC Map	4
LEC and CLEC Lines/Lifeline/Enhanced Lifeline	5
Access Lines for ILEC, CLEC, Wireless	6
LEC Company Listing by Lines	7
Broadband Access and Fiber Miles	8
Lifeline and Enhanced Lifeline Trends	8
Access Lines by Class of Customer (Business, Residential)	8
Broadband Trend and High Cost Support Graphs	9
CLEC Company Listing by Lines	10
Square Miles Served by ILEC and Number of Lines Per Mile	11
Eligible Telecommunications Companies and High Cost Disbursement Data	12
Disbursement of Lifeline Funds	13
Telecommunications Companies Certified in South Dakota	14
Wireless Companies	21

*Not all companies report annually.

South Dakota Public Utilities Commission

Mission Statement:

The South Dakota Public Utilities Commission will serve and protect South Dakota's consumers by ensuring safe, reliable and high quality utility services. The commission will exercise its authority and influence to ensure that residential and business consumers have access to utility services at fair and reasonable rates. The commission will be proactive and solutions-oriented in striving to maximize consumer utility value and education while working to enhance the economic and environmental well-being for citizens of South Dakota.

2014 Summary:

The commission has territory, complaint and quality of service authority regarding all telecommunications companies operating within South Dakota. The commission retains its switched access rate making authority for all telecommunications companies providing local service, including small, independent and cooperative companies.

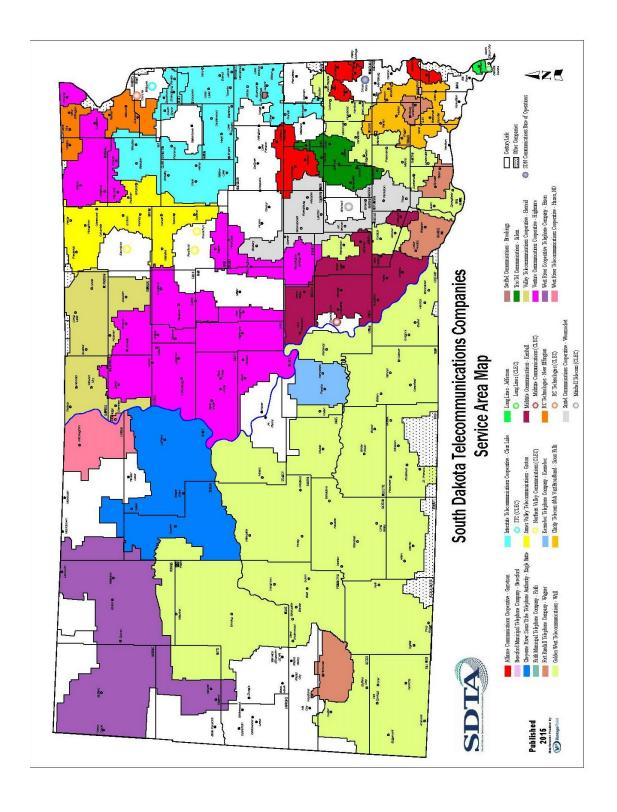
In 2014, 91 telecommunications dockets were filed with the commission. In addition to these dockets, the commission received 171 informational filings. Two formal complaint dockets were filed, CT14-001 and CT14-002.

The commission's Consumer Affairs staff assisted consumers with 284 telecommunications issues and 85 wireless concerns.

Lifeline and Link-Up and Enhanced Lifeline and Enhanced Link-Up programs provide qualifying South Dakotans access to affordable telephone service. In 2014, South Dakota telecommunications companies reported a total of 5,348 Lifeline customers and 1,267 Enhanced Lifeline customers. More information on Lifeline and Enhanced Lifeline trends can be found on page 8.

As of the end of 2014, thirty-seven companies were designated as Eligible Telecommunications Carriers (ETCs) by the commission. Additionally, one telecommunications carrier is designated as an ETC by the Federal Communications Commission. These telecommunication companies are eligible to receive High Cost Support and/or Low Income Support from the Federal Universal Service Fund administered through the Universal Service Administrative Company (USAC). In 2014, USAC distributed more than \$75 million to these South Dakota companies. More information on the USAC distribution trends can be found on page 12.

Note that the reporting methods changed for 2014. Therefore, numbers may appear inconsistent from previous years. This change was done in order to make reporting more accurate going forward.



SOUTH DAKOTA TELEPHONE COMPANIES

For the Year Ended December 31, 2013

	Total Lines	Lifeline	Enhanced Lifeline
Qwest Corporation	67,971	606	0
Independents – 8**	13,290	710	51
Municipals – 3	10,646	165	0
Cooperatives – 11	89,623	1,961	697
Foreign – 13	3,820	134	339
Competitive Local Exchange Companies – 80	127,898	849	0
Wireless Companies – 69	1,009,161*	923	180
Total	1,322,479	5,348	1,267

^{*}Not all wireless companies file annual reports

^{**}Both Knology Community Telephone and Clarity Telecom LLC dba Vast Broadband reported for 2014, however, only Clarity reported lines.

ACCESS LINES in SOUTH DAKOTA

Voor	Incumbent LEC Wireline Access	Number of Providers	Competitive LEC Wireline Access	Number of Providers	Wireless	Number of Providers
Year 2014	Lines 185,350	Reporting 36	Lines 127,898	Reporting 80	Subscribers 1,009,161	Reporting 68
2014	191,315	35	119,391	74	935,209	50
2013	198,054	35	137,323	75	842,480	50
2011	219,518	38	139,415	72	826,542	45
2010	234,088	39	141,921	74	625,984	24
2009	251,647	45	140,285	68	601,441	34
2008	269,855	45	147,465	67	587,520	23
2007	293,316	49	180,523	52	558,998	22
2006	317,635	48	147,216	30	481,979	14
2005	341,626	48	143,771	23	430,937	16
2004	360,886	48	148,155	20	371,598	10
2003	378,802	48	131,795	19	327,333	10
2002	405,257	50	81,032	16	295,951	20
2001	419,614	50	65,171	11	254,648	8
2000	438,778	51	38,616	9	224,991	8
1999	430,286	61	31,442	8	190,186	10
1998	428,889	61	30,663	7	60,594	5
1997	406,567	61				
1996	403,215	60				
1995	393,278	44				
1994	379,198	44				
1993	367,577	45				
1992	355,613	45				
1991	349,377	47				
1990	338,355	48				
1989	330,787	49				
1988	323,569	52				
1987	317,911	53				
1986	313,366	55				
1985	311,039	57				
1984	309,594	57				
1983	295,487	59				
1982	275,076	60				
1981	279,533	63				
1980	279,712	79				
1979	275,846	90				
1978	270,010	139				

2014 ILEC Listing by Number of Lines in Service

	Company	Lines
1	Qwest Corporation dba CenturyLink QC	67,971
2	Golden West Telecommunications Cooperative, Inc.	34,016
3	Venture Communications	11,843
4	Interstate Telecommunications Coop., Inc.	11,511
5	Alliance Communications Cooperative, Inc.	10,089
6	City of Brookings	9,071
7	Midstate Communications, Inc.	6,216
8	Ft. Randall Telephone Company	4,784
9	Santel Communications Cooperative, Inc.	4,115
10	West River Cooperative Telephone Company	3,283
11	Valley Telecommunications Cooperative Association, Inc.	2,936
12	James Valley Telecommunications	2,889
13	West River Telecommunications Cooperative	2,830
14	Clarity Telecom, LLC dba Vast Broadband	2,683
15	Cheyenne River Sioux Tribe Telephone	2,672
16	TrioTel Communications, Inc	2,305
17	Beresford Municipal Telephone Company	1,293
18	RC Communications, Inc.	1,234
19	Western Telephone Company	986
20	Kennebec Telephone Co., Inc.	645
21	Roberts County Telephone Coop	420
22	Jefferson Telephone LLC	286
23	Faith Municipal	282
24	Consolidated Telcom	208
25	Valley Telephone Company	170
26	Heartland Communications Company of Iowa	169
27	Great Plains Communications, Inc.	132
28	RT Communications, Inc.	88
29	Dickey Rural Telephone Cooperative	86
30	Citizens Telecom. Co. of Minnesota	52
31	Farmers Mutual Telephone Company	15
32	Three River Telco	10
33	Northeast Nebraska Telephone Company	8
34	Red River Rural Telephone Association	0
35	Western Telephone Company	0
36	Knology Community Telephone, Inc. dba WOW! Internet, Cable and Phone	0

Note, Knology Community Telephone, Inc. dba WOW! Internet, Cable and Phone sold its assets to Clarity Telecom LLC dba Vast Broadband during 2014.

Broadband and Fiber Trends

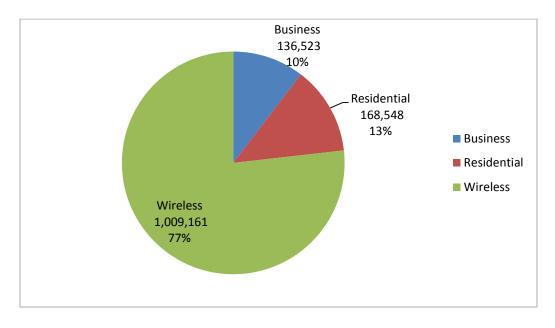
	<u>ILECs</u>			<u>CLECs</u>		
	2014	2013	2012	2014	2013	2012
Fiber Miles	34,477	31,270	29,106	5,793	4,890	4,889
Copper Miles	39,698	42,996	40,366	667	993	964
Customers with Broadband Access	95,849	111,437	115,039	394,262	382,980	367,938
Customers Subscribed to Broadband	93,095	88,131	82,834	177,015	165,586	155,960

Lifeline Trends

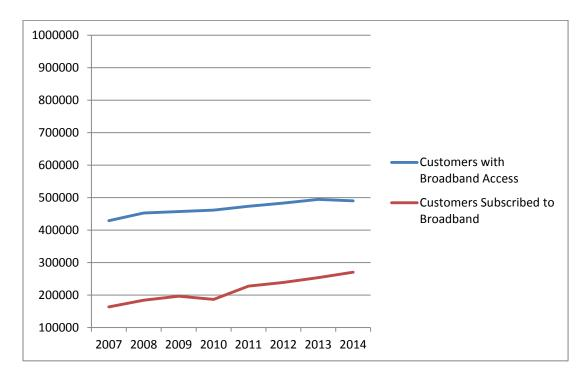
	<u>ILE</u>	<u>ILECs</u>		<u>CLECs</u>		<u>less</u>
	2014	2013	2014	2013	2014	2013
Lifeline Lines	3,576	3,953	849	1,033		134
Enhanced Lifeline Lines	1,087	1,159	0	0		N/A

Access Lines by Class of Customer

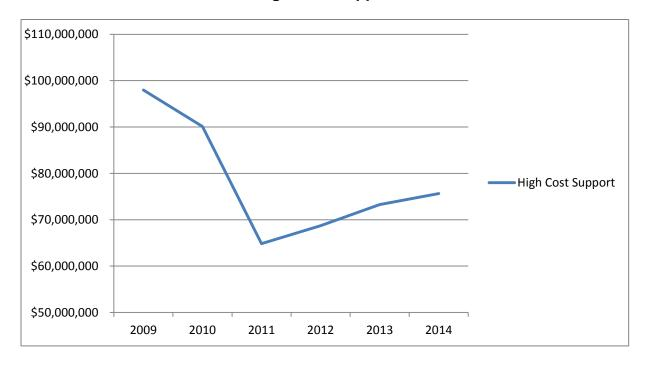
	<u>Business</u>	<u>Residential</u>
Qwest – 1	40,643	25,739
Independents – 8	4,013	8,364
Municipals – 3	5,827	4,490
Cooperative – 11	23,545	63,420
Foreign – 13	1,129	2,169
CLECs - 74	61,366	64,366



Broadband Trend



High Cost Support



CLEC Listing by Number of Lines in Service

	Company	Lines
1	Midcontinent Communications	66,719
2	Clarity Telecom, LLC dba Vast Broadband	29,780
3	AT&T Corp.	5,661
4	Avera Communications, LLC	5,320
5	Northern Valley Communications	4.655
6	Sancom, Inc.	2,769
7	MCImetro Access Transmission Services, LLC	1,938
8	Level 3 Communications, LLC	1,917
9	Granite Telecommunications, LLC	1,765
10	MCC Telephony of the Midwest LLC	1,583
11	Long Lines Metro, LLC	1,142
12	Interstate Telecommunications Coop., Inc.	888
13	FiberComm L.C.	698
14	Metropolitan Telecommunications of South Dakota, Inc.	644
15	McLeodUSA Telecommunications Services, LLC	481
16	Native American Telecom, LLC	434
17	Mitel NetSolutions, Inc.	402
18	Native American Telecom – Pine Ridge, LLC	281
19	Ionex Communications North, Inc.	265
20	BullsEye Telecom, Inc.	229
21	Crexendo Business Solutions, Inc.	111
22	dishNET Wireline, L.L.C.	60
23	Access Point, Inc.	47
24	RC Communications, Inc. and RCC dba RC Services	28
25	CenturyLink Communications, LLC	21
26	Enventis Telecom, Inc.	16
27	MegaPath Corporation	11
28	Matrix Telecom, Inc. dba Matrix Business Tech, Trinsic Comm, Vartec Telecom, Excel Telecom,	7
	Clear	
29	Entelegent Solutions, LLC	6
30	TW Telecom Data Services, LLC	5
21	Velocity the Greatest Phone Company Ever, Inc.	4
32	XO Communications Services, LLC	4

Square Miles Served in South Dakota by Incumbent Telephone Companies As of December 31, 2014

Cooperatives		Square Miles Served	Percent of State	Number of Lines in Service	Lines Per Square Mile
Aliance Communications Cooperative	Qwest Corporation, dba CenturyLink QC		17.57%		4.96
Aillance Communications Cooperative 971.19 1.25% 10.089 10.39 10.30 10.3		-,		- ,-	
Golden West Telecommunications Cooperative, Inc.	-	071 10	1 25%	10.080	10.30
Interstate Telecommunications Cooperative, Inc. 3,9774 5,03% 11,511 2,95 James Valley Telecommunications 2,281.56 2,33% 2,889 1,27 Midstate Communications, Inc. 2,318.70 2,98% 6,216 2,68 Roberts County Telephone Cooperative Association 204.62 0,26% 420 2,05 Santel Communications Cooperative 1,847.32 2,37% 4,115 2,23 Trio Tel Communications Cooperative 1,243.31 3,16% 2,936 3,10 Valley Telecommunications Cooperative 1,243.31 3,16% 2,936 1,19 Venture Communications Cooperative 2,245.31 3,16% 2,936 1,19 Venture Communications Cooperative 1,243.31 3,16% 2,683 2,49 Fort Randall Telephone Company 1,527.51 1,96% 4,784 3,13 Jeffreson Fleephone, LLC 50,66 0,06% 2,683 2,49 Fort Randall Telephone Company 1,527.51 1,96% 4,784 3,13 Jeffreson Telephone, LLC 50,66 0,06% 2,86 5,65 Kennebec Telephone Co., Inc. 746.95 0,96% 6,45 0,86 RC Communications, Inc. 592.67 0,76% 1,234 2,08 Western Telephone Company 2,65 0,00% 1,293 4,88 City of Brookings, dba Swiftel Communications 1,216 0,02% 9,071 7,46 Faith Municipal Telephone Company 2,65 0,00% 2,29 2,24 Total 1,60 0,00% 2,29 2,24 Total 1,60 0,00% 2,20 1,59 Great Pleinon Company 2,65 0,00% 2,20 1,59 Citizens Telecommunications of Minnesota 3,27 0,04% 5,2 1,59 Citizens Telecommunications of Minnesota 3,27 0,04% 5,2 1,59 Citizens Telecommunications Company 26,31 0,03% 8 0,56					
James Valley Telecommunications 2.281.56 2.93% 2.889 1.27 Midstate Communications, Inc. 2.318.70 2.98% 6.216 2.68 Roberts County Telephone Cooperative Association 204.62 0.26% 420 2.05 Santel Communications Cooperative 1.847.32 2.37% 4.115 2.23 Trio Tel Communications, Inc. 742.48 0.95% 2.936 3.10 Valley Telecommunications Cooperative, Inc. 2.463.91 3.16% 2.936 1.19 Venture Communications Cooperative 7.395.29 9.49% 11.843 1.60 West River Cooperative Telephone Company 5.856.87 7.54% 3.283 0.56 Total Total 7.395.29 7.54% 3.283 0.56 Total Total 7.395.29 7.54% 3.283 0.56 Total Telephone Company 3.868.51 4.96% 2.672 0.69 Clarity Telecom, LLC dba Vast Broadband 1.078.12 1.38% 2.683 2.49 Cheyenne River Sioux Tribe Telephone Authority 3.868.51 4.96% 2.672 0.69 Clarity Telecom, LLC dba Vast Broadband 1.078.12 1.38% 2.683 2.49 Fort Randall Telephone Company 1.527.51 1.38% 2.683 2.49 Fort Randall Telephone Company 5.96.66 0.06% 2.86 5.65 Kennebec Telephone Co., Inc. 746.95 0.96% 6.45 0.86 RC Communications, Inc. 592.67 0.76% 1.234 2.08 Western Telephone Company 801.91 1.03% 0 0.00 Total Telephone Company 2.65 0.00% 1.293 488 City of Brookings, dba Swiffel Communications 1.216 0.00% 2.82 2.24 Total Total 16.07 0.02% 10.646 662 Foreign Citzens Telecommunications of Minnesota 32.79 0.04% 52 1.59 Consolidated Telecom 1.95.76 0.03% 1.59 0.56 Great Plains Communications (Minnesota 32.79 0.04% 52 1.59 Consolidated Telecom 1.05.87 1.35% 2.08 0.19 Dickey Rural Telephone Company 26.75 0.03% 169 1.61 Northeast Nebraska Telephone Company 26.75 0.03% 169 1.61 Northeast Nebraska Telephone Company 26.75 0.03% 169 1.61 Northeast Nebraska Telephone Company 26.75 0.03% 1.60 0.					
Midstate Communications, Inc. 2,318,70 2,98% 6,216 2,68 Roberts County Telephone Cooperative 1,246,22 0,26% 420 2,05 Santel Communications Cooperative 1,847,32 2,37% 4,115 2,23 Trio Tel Communications, Inc. 742,48 0,95% 2,305 3,10 Valley Telecommunications Cooperative, Inc. 2,463,91 3,16% 2,936 1,19 Venture Communications Cooperative 7,395,29 9,49% 11,843 1,60 West River Cooperative Telephone Company 5,856,87 7,54% 3,283 0,56 Total 52,249,95 67,07% 89,623 1,72 Independents 80 2,672 0,69 6,65 Total 3,868,51 4,96% 2,672 0,69 Clarity Telecom, LLC doa Vast Broadband 1,078,12 1,38% 2,672 0,69 Clarity Telecom, LLC doa Vast Broadband 1,078,12 1,38% 2,683 2,49 Fort Randall Telephone Company 1,527,51 1,96% 4,784					
Roberts County Telephone Cooperative Association 204 62 0.26% 420 2.05 Santel Communications Cooperative 1,847.32 2.37% 4,115 2.23 TrioTel Communications, Inc. 742.48 0.95% 2,305 3.10 Valley Telecommunications Cooperative, Inc. 2,463.91 3.16% 2,936 1.19 Venture Communications Cooperative 7.958.29 9,49% 11,843 1.60 West River Cooperative Telephone Company 5,856.87 7.54% 3,283 0.56 Total 52,249.95 67.07% 89,623 1.72 Independents 7 1,078.12 1.38% 2,683 2,49 Cheyenne River Sloux Tribe Telephone Authority 3,868.51 4,96% 2,672 0.68 Clarity Telecom, LLC dba Vast Broadband 1,078.12 1,38% 2,683 2,49 For Randall Telephone Company 1,527.51 1,96% 4,784 3,13 Jefferson Telephone, LLC 50.66 0.06% 286 5.65 Kennebec Telephone Co., Inc. 746.95					
Santel Communications Cooperative 1,847.32 2.37% 4,115 2.23 TriOTel Communications, Inc. 742.48 0.95% 2,305 3.10 Valley Telecommunications Cooperative, Inc. 2,463.91 3.16% 2,936 1.19 Venture Communications Cooperative Telephone Company 5,856.87 7.54% 3,283 0.56 Total 52,249.95 67.07% 89,623 1.72 Independents Cheyenne River Sioux Tribe Telephone Authority 3,868.51 4,96% 2,672 0.69 Clarity Telecom, LLC dba Vast Broadband 1,078.12 1,38% 2,683 2,49 Fort Randall Telephone Company 1,527.51 1,96% 4,784 3,13 Jefferson Telephone, LLC 50.66 0.06% 4,784 3,13 Jefferson Telephone Co., Inc. 746.95 0.96% 445 0.86 RC Communications, Inc. 592.67 0.76% 1,234 2,08 Western Telephone Company 2.65 0.00% 1,293 488 City of Brookings, dba Swi					
Valley Telecommunications Cooperative, Inc. 2,463.91 3.16% 2,936 1.19 Venture Communications Cooperative 7,395.29 9.49% 11,843 1.60 West River Cooperative Telephone Company 52,249.95 67.07% 89,623 1.72 Independents Cheyenne River Sioux Tribe Telephone Authority 3,868.51 4.96% 2,672 0.69 Clarity Telecom, LLC dba Vast Broadband 1,078.12 1.38% 2,683 2,49 Fort Randall Telephone Company 1,527.51 1.96% 4,784 3.13 Jefferson Telephone, LLC 50.66 0.06% 286 5.65 Kennebec Telephone Co., Inc. 746.95 0.96% 645 0.86 RC Communications, Inc. 592.67 0.76% 1,234 2.08 Western Telephone Company 2.65 0.00% 1,234 2.08 Municipal Beresford Municipal Telephone Company 2.65 0.00% 1,234 4.88 City of Brookings, dba Swiftel Communications 12.16 0.02% 9,071 746		1,847.32		4,115	2.23
Venture Communications Cooperative 7,395.29 9,49% 11,843 1.60 West River Cooperative Telephone Company 5,856.87 7.54% 3,283 0.56 Total 52,249.95 67.07% 89,623 1.72 Independents Cheyenne River Sioux Tribe Telephone Authority 3,868.51 4.96% 2,672 0.69 Clarity Telecom, LLC dba Vast Broadband 1,078.12 1.38% 2,683 2.49 Fort Randall Telephone Company 1,527.51 1,96% 4,784 3.13 Jefferson Telephone, LLC 50.66 0.06% 286 5.65 Kennebec Telephone, LLC 746.95 0.96% 645 0.86 RC Communications, Inc. 592.67 0.76% 1,234 2.08 Western Telephone Company 801.91 1.03% 0 0.00 Total 8,666.33 11.12% 12,304 1.52 Municipal 1elephone Company 2.65 0.00% 282 224 Municipal 1elephone Company 2.65 0.00%		742.48	0.95%	2,305	3.10
West River Cooperative Telephone Company 5,856.87 7.54% 3,283 0.56 Total 52,249.95 67.07% 89,623 1.72 Independents Cheyenne River Sioux Tribe Telephone Authority 3,868.51 4.96% 2,672 0.69 Clarity Telecom, LLC dba Vast Broadband 1,078.12 1.38% 2,683 2.49 Fort Randall Telephone Company 1,527.51 1.96% 4,784 3.13 Jefferson Telephone Company 50.66 0.06% 286 5.65 Kennebec Telephone Co., Inc. 746.95 0.96% 645 0.86 RC Communications, Inc. 592.67 0.76% 1,234 2.08 Western Telephone Company 801.91 1.03% 0 0.00 Total 8,666.33 11.12% 12,304 1.52 Municipal 129,000 1,000 1,000 1,000 1,000 1,000 1,000 1,000 1,000 1,000 1,000 1,000 1,000 1,000 1,000 1,000 1,000		2,463.91	3.16%	2,936	1.19
Total S2,249.95 67.07% 89,623 1.72 Independents					
Cheyenne River Sioux Tribe Telephone Authority	West River Cooperative Telephone Company	5,856.87	7.54%	3,283	0.56
Cheyenne River Sioux Tribe Telephone Authority 3,868.51 4.96% 2,672 0.69 Clarity Telecom, LLC dba Vast Broadband 1,078.12 1.38% 2,683 2.49 Fort Randall Telephone Company 1,527.51 1.96% 4,784 3.13 Jefferson Telephone, LLC 50.66 0.06% 286 5.65 Kennebec Telephone Co., Inc. 746.95 0.96% 645 0.86 RC Communications, Inc. 592.67 0.76% 1,234 2.08 Western Telephone Company 801.91 1.03% 0 0.00 Total 8,666.33 11.12% 12,304 1.52 Municipals Beresford Municipal Telephone Company 2.65 0.00% 1,293 488 City of Brookings, dba Swiftel Communications 12.16 0.02% 9,071 746 Faith Municipal Telephone Company 2.65 0.00% 282 224 Total 32.79 0.04% 52 1.59 Coresin 2.65 0.00% 282 <t< td=""><td>Total</td><td>52,249.95</td><td>67.07%</td><td>89,623</td><td>1.72</td></t<>	Total	52,249.95	67.07%	89,623	1.72
Clarity Telecom, LLC dba Vast Broadband	Independents				
Fort Randall Telephone Company 1,527.51 1.96% 4,784 3.13 Jefferson Telephone, LLC 50.66 0.06% 286 5.65 Kennebec Telephone Co., Inc. 746.95 0.96% 645 0.86 RC Communications, Inc. 592.67 0.76% 1,234 2.08 Western Telephone Company 801.91 1.03% 0 0.00 Total 8,666.33 11.12% 12,304 1.52 Municipal Telephone Company 2.65 0.00% 1,293 488 City of Brookings, dba Swiftel Communications 12.16 0.02% 9,071 746 Faith Municipal Telephone Company 1.26 0.00% 282 224 Total 16.07 0.02% 10,646 662 Foreign Citzens Telecommunications of Minnesota 32.79 0.04% 52 1.59 Consolidated Telecommunications of Minnesota 32.79 0.04% 52 1.59 Consolidated Telecommunications of Minnesota 32.79 0.04%		3,868.51	4.96%	2,672	0.69
Jefferson Telephone, LLC S0.66 0.06% 286 5.65 Kennebec Telephone Co., Inc. 746.95 0.96% 645 0.86 RC Communications, Inc. S92.67 0.76% 1,234 2.08 Western Telephone Company 801.91 1.03% 0 0.00 Total 8,666.33 11.12% 12,304 1.52 Municipals Seresford Municipal Telephone Company 2.65 0.00% 1,293 488 City of Brookings, dba Swiftel Communications 12.16 0.02% 9,071 746 Faith Municipal Telephone Company 1.26 0.00% 282 224 Total 16.07 0.02% 10,646 662 Foreign Seresford Munications of Minnesota 32.79 0.04% 52 1.59 Consolidated Telecom 1055.87 1.35% 208 0.19 Dickey Rural Telephone Cooperative 145.33 0.19% 86 0.59 Farmers Mutual Telephone Company 26.75 0.03% 15 0.56 Great Plains Communications, Inc. 611.01 0.78% 132 0.22 Heartland Telecommunications Company 105.23 0.13% 169 1.61 Northeast Nebraska Telephone Company 26.31 0.03% 8 0.30 RT Communications, Inc. 159.88 0.21% 88 0.55 Red River Telephone Association 5.83 0.01% 0 0.00 Three River Telecommunications Cooperative 18.58 0.02% 10 0.54 Valley Telephone Company 80.1 0.10% 170 2.12 0.00% 0.00				2,683	
Kennebec Telephone Co., Inc. 746.95 0.96% 645 0.86 RC Communications, Inc. 592.67 0.76% 1,234 2.08 Western Telephone Company 801.91 1.03% 0 0.00 Total 8,666.33 11.12% 12,304 1.52 Municipal Beresford Municipal Telephone Company 2.65 0.00% 1,293 488 City of Brookings, dba Swiftel Communications 12.16 0.02% 9,071 746 Faith Municipal Telephone Company 1.26 0.00% 282 224 Total 16.07 0.02% 10,646 662 Foreign Citizens Telecommunications of Minnesota 32.79 0.04% 52 1.59 Consolidated Telecom 1055.87 1.35% 208 0.19 Dickey Rural Telephone Cooperative 145.33 0.19% 86 0.59 Farmers Mutual Telephone Company 26.75 0.03% 15 0.56 Great Plains Communications, Inc.					
RC Communications, Inc. 592.67 0.76% 1,234 2.08 Western Telephone Company 801.91 1.03% 0 0.00 Total 8,666.33 11.12% 12,304 1.52 Municipals Seresford Municipal Telephone Company 2.65 0.00% 1,293 488 City of Brookings, dba Swiftel Communications 12.16 0.02% 9,071 746 Faith Municipal Telephone Company 1.26 0.00% 282 224 Total 16.07 0.02% 10,646 662 Foreign Citizens Telecommunications of Minnesota 32.79 0.04% 52 1.59 Consolidated Telecom 1055.87 1.35% 208 0.19 Dickey Rural Telephone Cooperative 145.33 0.19% 86 0.59 Farmers Mutual Telephone Company 26.75 0.03% 15 0.56 Great Plains Communications, Inc. 611.01 0.78% 132 0.22 Heartland Telecommunications Company 26.31 0.03% </td <td></td> <td></td> <td></td> <td></td> <td></td>					
Western Telephone Company 801.91 1.03% 0 0.00 Total 8,666.33 11.12% 12,304 1.52 Municipals Beresford Municipal Telephone Company 2.65 0.00% 1,293 488 City of Brookings, dba Swiftel Communications 12.16 0.02% 9,071 746 Faith Municipal Telephone Company 1.26 0.00% 282 224 Total 16.07 0.02% 10,646 662 Foreign 2 0.00% 282 224 Consolidated Telecommunications of Minnesota 32.79 0.04% 52 1.59 Consolidated Telecommunications of Minnesota 32.79 0.04%					
Municipals 8,666.33 11.12% 12,304 1.52 Municipals Beresford Municipal Telephone Company 2.65 0.00% 1,293 488 City of Brookings, dba Swiftel Communications 12.16 0.02% 9,071 746 Faith Municipal Telephone Company 1.26 0.00% 282 224 Total 16.07 0.02% 10,646 662 Foreign Citizens Telecommunications of Minnesota 32.79 0.04% 52 1.59 Consolidated Telecom 1055.87 1.35% 208 0.19 Dickey Rural Telephone Cooperative 145.33 0.19% 86 0.59 Farmers Mutual Telephone Company 26.75 0.03% 15 0.56 Great Plains Communications, Inc. 611.01 0.78% 132 0.22 Heartland Telecommunications Company 105.23 0.13% 169 1.61 Northeast Nebraska Telephone Company 26.31 0.03% 8 0.30 RT Communications, Inc. 159.88 0.21% 8	,				
Municipals Beresford Municipal Telephone Company 2.65 0.00% 1,293 488 City of Brookings, dba Swiftel Communications 12.16 0.02% 9,071 746 Faith Municipal Telephone Company 1.26 0.00% 282 224 Total 16.07 0.02% 10,646 662 Foreign Citizens Telecommunications of Minnesota 32.79 0.04% 52 1.59 Consolidated Telecom 1055.87 1.35% 208 0.19 Dickey Rural Telephone Cooperative 145.33 0.19% 86 0.59 Farmers Mutual Telephone Company 26.75 0.03% 15 0.56 Great Plains Communications, Inc. 611.01 0.78% 132 0.22 Heartland Telecommunications Company 26.31 0.03% 8 0.30 Northeast Nebraska Telephone Company 26.31 0.03% 8 0.30 RT Communications, Inc. 159.88 0.21% 88 0.55 Red River Telephone Association 5.83 </td <td></td> <td></td> <td></td> <td></td> <td></td>					
Beresford Municipal Telephone Company 2.65 0.00% 1,293 488 City of Brookings, dba Swiftel Communications 12.16 0.02% 9,071 746 Faith Municipal Telephone Company 1.26 0.00% 282 224 Total 16.07 0.02% 10,646 662 Foreign Citizens Telecommunications of Minnesota 32.79 0.04% 52 1.59 Consolidated Telecom 1055.87 1.35% 208 0.19 Dickey Rural Telephone Cooperative 145.33 0.19% 86 0.59 Farmers Mutual Telephone Company 26.75 0.03% 15 0.56 Great Plains Communications, Inc. 611.01 0.78% 132 0.22 Heartland Telecommunications Company 105.23 0.13% 169 1.61 Northeast Nebraska Telephone Company 26.31 0.03% 8 0.35 Red River Telephone Association 5.83 0.01% 0 0.00 Three River Telco 18.58 0.02%	Total	8,666.33	11.12%	12,304	1.52
City of Brookings, dba Swiftel Communications 12.16 0.02% 9,071 746 Faith Municipal Telephone Company 1.26 0.00% 282 224 Total 16.07 0.02% 10,646 662 Foreign Citizens Telecommunications of Minnesota 32.79 0.04% 52 1.59 Consolidated Telecom 1055.87 1.35% 208 0.19 Dickey Rural Telephone Cooperative 145.33 0.19% 86 0.59 Farmers Mutual Telephone Company 26.75 0.03% 15 0.56 Great Plains Communications, Inc. 611.01 0.78% 132 0.22 Heartland Telecommunications Company 105.23 0.13% 169 1.61 Northeast Nebraska Telephone Company 26.31 0.03% 8 0.30 RT Communications, Inc. 159.88 0.21% 88 0.55 Red River Telephone Association 5.83 0.01% 0 0.00 Three River Telco 18.58 0.02% 10	Municipals				
Faith Municipal Telephone Company 1.26 0.00% 282 224 Total 16.07 0.02% 10,646 662 Foreign Citizens Telecommunications of Minnesota 32.79 0.04% 52 1.59 Consolidated Telecom 1055.87 1.35% 208 0.19 Dickey Rural Telephone Cooperative 145.33 0.19% 86 0.59 Farmers Mutual Telephone Company 26.75 0.03% 15 0.56 Great Plains Communications, Inc. 611.01 0.78% 132 0.22 Heartland Telecommunications Company 105.23 0.13% 169 1.61 Northeast Nebraska Telephone Company 26.31 0.03% 8 0.30 RT Communications, Inc. 159.88 0.21% 88 0.55 Red River Telephone Association 5.83 0.01% 0 0.00 Three River Telco 18.58 0.02% 10 0.54 Valley Telephone Company 80.1 0.10% 170 2.12		2.65	0.00%		488
Foreign 32.79 0.02% 10,646 662 Citizens Telecommunications of Minnesota 32.79 0.04% 52 1.59 Consolidated Telecom 1055.87 1.35% 208 0.19 Dickey Rural Telephone Cooperative 145.33 0.19% 86 0.59 Farmers Mutual Telephone Company 26.75 0.03% 15 0.56 Great Plains Communications, Inc. 611.01 0.78% 132 0.22 Heartland Telecommunications Company 105.23 0.13% 169 1.61 Northeast Nebraska Telephone Company 26.31 0.03% 8 0.30 RT Communications, Inc. 159.88 0.21% 88 0.55 Red River Telephone Association 5.83 0.01% 0 0.00 Three River Telco 18.58 0.02% 10 0.54 Valley Telephone Company 80.1 0.10% 170 2.12 West River Telecommunications Cooperative 1026.39 1.32% 2,830 2.76					
Foreign Citizens Telecommunications of Minnesota 32.79 0.04% 52 1.59 Consolidated Telecom 1055.87 1.35% 208 0.19 Dickey Rural Telephone Cooperative 145.33 0.19% 86 0.59 Farmers Mutual Telephone Company 26.75 0.03% 15 0.56 Great Plains Communications, Inc. 611.01 0.78% 132 0.22 Heartland Telecommunications Company 105.23 0.13% 169 1.61 Northeast Nebraska Telephone Company 26.31 0.03% 8 0.30 RT Communications, Inc. 159.88 0.21% 88 0.55 Red River Telephone Association 5.83 0.01% 0 0.00 Three River Telco 18.58 0.02% 10 0.54 Valley Telephone Company 80.1 0.10% 170 2.12 West River Telecommunications Cooperative 1026.39 1.32% 2,830 2.76	Faith Municipal Telephone Company	1.26	0.00%	282	224
Citizens Telecommunications of Minnesota 32.79 0.04% 52 1.59 Consolidated Telecom 1055.87 1.35% 208 0.19 Dickey Rural Telephone Cooperative 145.33 0.19% 86 0.59 Farmers Mutual Telephone Company 26.75 0.03% 15 0.56 Great Plains Communications, Inc. 611.01 0.78% 132 0.22 Heartland Telecommunications Company 105.23 0.13% 169 1.61 Northeast Nebraska Telephone Company 26.31 0.03% 8 0.30 RT Communications, Inc. 159.88 0.21% 88 0.55 Red River Telephone Association 5.83 0.01% 0 0.00 Three River Telco 18.58 0.02% 10 0.54 Valley Telephone Company 80.1 0.10% 170 2.12 West River Telecommunications Cooperative 1026.39 1.32% 2,830 2.76	Total	16.07	0.02%	10,646	662
Consolidated Telecom 1055.87 1.35% 208 0.19 Dickey Rural Telephone Cooperative 145.33 0.19% 86 0.59 Farmers Mutual Telephone Company 26.75 0.03% 15 0.56 Great Plains Communications, Inc. 611.01 0.78% 132 0.22 Heartland Telecommunications Company 105.23 0.13% 169 1.61 Northeast Nebraska Telephone Company 26.31 0.03% 8 0.30 RT Communications, Inc. 159.88 0.21% 88 0.55 Red River Telephone Association 5.83 0.01% 0 0.00 Three River Telco 18.58 0.02% 10 0.54 Valley Telephone Company 80.1 0.10% 170 2.12 West River Telecommunications Cooperative 1026.39 1.32% 2,830 2.76	Foreign				
Dickey Rural Telephone Cooperative 145.33 0.19% 86 0.59 Farmers Mutual Telephone Company 26.75 0.03% 15 0.56 Great Plains Communications, Inc. 611.01 0.78% 132 0.22 Heartland Telecommunications Company 105.23 0.13% 169 1.61 Northeast Nebraska Telephone Company 26.31 0.03% 8 0.30 RT Communications, Inc. 159.88 0.21% 88 0.55 Red River Telephone Association 5.83 0.01% 0 0.00 Three River Telco 18.58 0.02% 10 0.54 Valley Telephone Company 80.1 0.10% 170 2.12 West River Telecommunications Cooperative 1026.39 1.32% 2,830 2.76	Citizens Telecommunications of Minnesota	32.79	0.04%	52	1.59
Farmers Mutual Telephone Company 26.75 0.03% 15 0.56 Great Plains Communications, Inc. 611.01 0.78% 132 0.22 Heartland Telecommunications Company 105.23 0.13% 169 1.61 Northeast Nebraska Telephone Company 26.31 0.03% 8 0.30 RT Communications, Inc. 159.88 0.21% 88 0.55 Red River Telephone Association 5.83 0.01% 0 0.00 Three River Telco 18.58 0.02% 10 0.54 Valley Telephone Company 80.1 0.10% 170 2.12 West River Telecommunications Cooperative 1026.39 1.32% 2,830 2.76			1.35%	208	0.19
Great Plains Communications, Inc. 611.01 0.78% 132 0.22 Heartland Telecommunications Company 105.23 0.13% 169 1.61 Northeast Nebraska Telephone Company 26.31 0.03% 8 0.30 RT Communications, Inc. 159.88 0.21% 88 0.55 Red River Telephone Association 5.83 0.01% 0 0.00 Three River Telco 18.58 0.02% 10 0.54 Valley Telephone Company 80.1 0.10% 170 2.12 West River Telecommunications Cooperative 1026.39 1.32% 2,830 2.76					
Heartland Telecommunications Company 105.23 0.13% 169 1.61 Northeast Nebraska Telephone Company 26.31 0.03% 8 0.30 RT Communications, Inc. 159.88 0.21% 88 0.55 Red River Telephone Association 5.83 0.01% 0 0.00 Three River Telco 18.58 0.02% 10 0.54 Valley Telephone Company 80.1 0.10% 170 2.12 West River Telecommunications Cooperative 1026.39 1.32% 2,830 2.76					
Northeast Nebraska Telephone Company 26.31 0.03% 8 0.30 RT Communications, Inc. 159.88 0.21% 88 0.55 Red River Telephone Association 5.83 0.01% 0 0.00 Three River Telco 18.58 0.02% 10 0.54 Valley Telephone Company 80.1 0.10% 170 2.12 West River Telecommunications Cooperative 1026.39 1.32% 2,830 2.76	,				
RT Communications, Inc. 159.88 0.21% 88 0.55 Red River Telephone Association 5.83 0.01% 0 0.00 Three River Telco 18.58 0.02% 10 0.54 Valley Telephone Company 80.1 0.10% 170 2.12 West River Telecommunications Cooperative 1026.39 1.32% 2,830 2.76					
Red River Telephone Association 5.83 0.01% 0 0.00 Three River Telco 18.58 0.02% 10 0.54 Valley Telephone Company 80.1 0.10% 170 2.12 West River Telecommunications Cooperative 1026.39 1.32% 2,830 2.76					
Three River Telco 18.58 0.02% 10 0.54 Valley Telephone Company 80.1 0.10% 170 2.12 West River Telecommunications Cooperative 1026.39 1.32% 2,830 2.76					
Valley Telephone Company80.10.10%1702.12West River Telecommunications Cooperative1026.391.32%2,8302.76					
West River Telecommunications Cooperative 1026.39 1.32% 2,830 2.76					
· · · · · · · · · · · · · · · · · · ·					
	Total	3,294.07	4.23%	3,768	1.14

South Dakota Eligible Telecommunications Companies High Cost Support Received (Totals from USAC Website)

Eligible Telecommunications Companies By Study Area Name	2014	2013	2012
Alliance – Baltic	\$2,312,056	\$2,216,661	\$1,734,006
Alliance – Splitrock	\$2,644,276	\$2,627,370	\$4,087,995
Armour Independent	\$327,114	\$474,324	\$479,088
AT&T Mobility, LLC	\$327,114	\$0	\$0
AT&T Mobility (Pine Ridge)	\$477,936	\$587,885	\$716,910
Beresford Municipal Telephone Company	\$159,252	\$285,552	\$254,634
Black Hills FiberCom, LLC	Ψ139,232	\$51,832	\$98,774
Brookings Municipal Utilities, dba Swiftel	\$608,112	\$660,492	\$1,002,632
Budget Prepay, Inc., dba Budget Mobile	\$000,112	\$000,492 \$0	\$1,002,032
Cheyenne River Sioux Tribe Telephone Authority	\$4,180,152	\$3,485,625	\$2,306,598
City of Brookings	\$1,542,534	\$1,378,896	\$1,347,738
City of Brookings City of Faith Municipal	\$144,106	\$138,324	\$133,653
Clarity Telecom, LLC dba Vast	\$190,817	ψ130,324	φ133,033
Fort Randall Telephone Company, dba Mt.	Ψ190,017		
Rushmore Telephone Company	\$1,035,522	\$1,295,523	\$1,069,824
Golden West Telecommunications	\$11,209,621	\$12,021,120	\$10,971,496
Hills Telephone Company, Inc.	\$245,634	\$206,004	\$227,934
Interstate Telecommunications Cooperative, Inc.	\$7,051,127	\$6,331,215	\$5,895,387
James Valley Cooperative Telephone Company	\$1,298,400	\$1,582,248	\$1,113,204
James Valley Wireless	\$466,044 \$502,642	\$570,561 \$469.254	\$659,598 \$503,064
Jefferson Telephone, LLC	\$502,613 \$735,006	Ŧ, -	\$503,964 \$300,004
Kadoka Telephone Company	\$725,096	\$511,401 \$4,742,040	\$209,904
Kennebec Telephone Company	\$1,842,652 \$1,034,693	\$1,712,049	\$1,800,021
Knology Community Telephone, Inc.	\$1,924,683	\$619,135	
Knology of the Black Hills, LLC	\$57,013	\$20,732	¢ο
Lone Lines Metro	\$0 \$0.4.570	\$0	\$0
Long Lines Wireless, LLC	\$94,572	\$106,785	\$135,981
McCook Cooperative Telephone Company	\$1,226,685	\$1,244,528	\$860,958
Midcontinent Communications	\$85,380	\$99,618	\$171,087
Midstate Communications, Inc.	\$2,852,030	\$2,591,679	\$2,443,080
Midstate Telecom, Inc.	\$7,800	\$9,102	\$12,831
Northern Valley Communications	\$4,536	\$5,292	\$6,957
PrairieWave/Knology	#4 000 040	\$1,002,908	\$1,708,458
Qwest	\$1,062,918	\$1,207,899	\$1,365,194
RC Communications, Inc., dba RC Services	\$0	\$0	\$0
RCC Minnesota, Inc.	\$0	(\$4,983)	\$515,116
Roberts County Telephone Cooperative Assoc.	\$1,248,292	\$1,425,183	\$1,401,239
Santel Communications	\$2,448,138	\$2,574,510	\$2,163,480
Sioux Valley Telephone Company	\$1,028,283	\$983,301	\$908,763
SS Telecom	\$4,908	\$5,724	\$7,847
Standing Rock Telecom	\$9,618	\$782,770	\$10,149
Stockholm-Strandburg	\$268,996	\$286,041	\$300,984
TriCounty Telecom	\$285,979	\$271,059	\$263,862
Union Telephone Company	\$806,440	\$472,326	\$429,138
Valley Telecommunications Co-op, Inc.	\$3,821,902	\$4,155,087	\$3,542,928
VCI Company	\$0	\$0	\$0
Venture Communications	\$6,807,034	\$6,566,448	\$5,211,024
Vivian Telephone Company	\$8,722,880	\$6,574,014	\$5,953,254
West River Cooperative Telephone Company	\$4,828,903	\$4,479,516	\$5,290,827
West River (Mobridge)	\$338,280	\$386,502	\$350,388
Western Telephone Company	\$765,577	\$817,857	\$406,614
Western Wireless	\$0	\$0	\$361,500
Western Wireless (Pine Ridge)	\$0	\$0	\$73,352
Wireless Alliance, LLC	\$0	\$0	\$60
WWC License, LLC	\$0	(\$8,364)	\$208,263
Total	\$75,663,911	\$73,280,645	\$68,716,694

Disbursement of Lifeline Funds (Totals from USAC Website)

	Lifeline Funds
Alliance Communications Cooperative, Inc.	\$19,160
Budget Prepay, Inc.	\$55,371
CenturyLink Qwest Corporation	\$84,754
Cheyenne River Sioux Tribe Telephone Authority	\$85,123
Cingular Wireless	\$18,606
City of Beresford	\$4,935
City of Brookings Telephone Fund	\$12,266
City of Faith Municipal Telephone Company	\$2,085
Ft. Randall Telephone Company, dba Mt. Rushmore Telephone Company	\$65,912
Golden West Telecommunications Cooperative	\$220,974
Interstate Telecommunications Cooperative	\$33,977
James Valley Cooperative Telephone Company	\$5,439
James Valley Wireless, LLC	\$1,600
Jefferson Telephone Company, LLC	\$36
Kennebec Telephone Co., Inc.	\$2,000
Knology Community Telephone, Inc.	\$2,044
Knology of the Black Hills, LLC	\$4,386
Midcontinent Communications	\$78,166
Midstate Communications, Inc.	\$75,438
Midstate Telcom, Inc.	\$8,039
Northern Valley Communications, LLC	\$5,885
RC Communications, Inc.	\$9,920
Roberts County Telephone Cooperative	\$1,356
Santel Communications Cooperative	\$15,635
Stockholm-Strandburg Telephone Company	\$1,018
TrioTel Communications, Inc.	\$6,359
Valley Telecommunications Cooperative	\$8,335
Venture Communications Cooperative	\$53,908
West River Cooperative Telephone Company	\$11,196
Western Telephone Company	\$2,157
Total	\$895,062

Telecommunications Companies Certified to do Business by the South Dakota Public Utilities Commission as of December 31, 2012

LONG DISTANCE COMPANIES

1 800 COLLECT, Inc.

365 Wireless, LLC

800 Response Information Services, LLC

Acess One. Inc.

Access Point, Inc.

AccessLine Communication Corporation dba Voice Telco Services

ACN Communication Services, Inc.

Affinity Network, Inc.

Airespring, Inc.

Airus, Inc. fka IntelePeer, Inc.

Alliance Communications Cooperative, Inc.

Alliance Global Networks, LLC

Alliance Group Services, Inc. dba U.S. Republic Communications, Inc.

American Telecommunications Systems, Inc.

Americatel Corporation dba 1010 123 Americatel

Amerivision Communications, Inc.

ANPI Business, LLC fka Zone Telecom, LLC

Associated Network Partners, Inc.

AT&T Corp.

Avera Communications LLC

Bandwidth.com CLEC, LLC

BCN Telecom, Inc.

BEK Communications Cooperative

BellSouth Long Distance, Inc. dba AT&T Long Distance Service

Broadband Dynamics, LLC

Broadview Networks, Inc.

Broadvox-CLEC, LLC

Broadwing Communications, LLC

BT Communications Sales, LLC

Budget PrePay, Inc., dba Budget Phone

BullsEye Telecom, Inc.

Business Discount Plan, Inc.

Business Network Long Distance, Inc.

Business Telecom, Inc., dba EarthLink Business

Central Telecom Long Distance, Inc.

CenturyLink Communications, LLC fka Qwest Communications Company, LLC

CenturyLink Public Communications, Inc.

Cincinnati Bell Any Distance, Inc.

Clarity Telecom, LLC

Comcast Phone of South Dakota, LLC

Communications Network Billing, Inc.

Comtech21, LLC

Conectado, Inc.

Consolidated Telecom, Inc.

Consumer Telcom, Inc.

Convergia, Inc.

Correct Solutions, LLC

Crexendo Business Solutions, Inc.

Crystal Communications, Inc.

CSDVRS, LLC

CTC Communications Corp., dba EarthLink Business

Custom Teleconnect, Inc.

DeltaCom, LLC, dba EarthLink Business

Dickey Rural Telephone Cooperative

dishNET Wireline, LLC

EarthLink Business, LLC

Easton Telecom Services. LLC

Encompass Communications, LLC

Enhanced Communications Group, LLC dba ECG, Boom Mobile

EnTelegent Solutions, Inc.

Entrix Telecom, Inc.

Enventis Telecom, Inc.

Express Communications, Inc.

FiberComm. LC

First Choice Technology, Inc.

First Communications, LLC

France Telecom Corporate Solutions, LLC

Frontier Communications of America, Inc.

GC Pivotal, LLC

Global Crossing Telecommunications, Inc.

Global Tel*Link Corporation

Globalinx Enterprises, Inc. fka Tri-M Communications, Inc.

Gold Line Telemanagement, Inc.

Golden West Telecommunications Cooperative, Inc.

Granite Telecommunications, LLC

Greenfly Networks, Inc. dba Clearfly Communications

Hypercube Telecom, LLC

IDT America, Corp.

Impact Telecom, Inc.

inContact, Inc. dba UCN, Inc.

Inmate Calling Solutions, LLC

Integrated Services, Inc.

Intellical Operator Services, Inc.

Intrado Communications, Inc.

Ionex Communications North, Inc.

KDDI America, Inc.

Lattice, Inc.

LCR Telecommunications, LLC

Legacy Long Distance International, Inc.

Level 3 Communications, LLC

Long Lines Metro fka CommChoice, LLC

Matrix Telecom, Inc., dba Matrix Business Technologies

MCC Telephone Company of the Midwest, LLC

MCI Communications Services, Inc. dba Verizon Business Services

MCIMetro Access Transmission Services, LLC dba Verizon Access Transmission Services

McLeodUSA Telecommunications Services, LLC

Metropolitan Telecommunications of South Dakota, Inc. (MetTel)

Midcontinent Communications, Inc.

Midstate Communications, Inc.

Mitel NetSolutions. Inc.

Mobilitie, LLC

Momentum Telecom, Inc.

Multiline Long Distance, Inc.

National Access Long Distance, Inc.

National Directory Assistance, LLC

Nationwide Long Distance Service, Inc.

Native American Telecom - Pine Ridge, LLC

Native American Telecom, LLC

NECC Telecom, Inc.

Net One International, Inc.

NetWolves Network Services, LLC

Network Billing Systems, LLC

Network Communications International Corporation aka 1800Call4Less

Network Innovations, Inc.

Network Service Billing, Inc.

NetworkIP, LLC

Neutral Tandem-South Dakota, LLC

New Horizons Communications Corp.

NobelTel, LLC

North Dakota Long Distance LLC

Northern Valley Communications

NOS Communications, Inc.

NOSVA Limited Partnership

NovaTel Ltd., Inc.

Online Savings, Inc.

Onvoy, Inc.

Opcom, Inc., dba WCS Telecom

Operator Service Company, LLC

Opex Communciations, Inc. dba TCI Long Distance

OrbitCom. Inc.

PaeTec Communications, Inc.

Pay Tel Communications, Inc.

PNG Telecommunications, Inc.

Primus Telecommunications. Inc.

Public Communications Services. Inc.

QuantumShift Communications, Inc.

Reduced Rate Long Distance, LLC

Reliance Telephone Systems, Inc.

Reliant Communications, Inc.

Residential Long Distance, Inc.

Sage Telecom Communications, LLC

Sancom, Inc. dba Mitchell Telecom

Santel Communications Cooperative Inc.

SBC Long Distance, LLC dba AT&T Long Distance

Spectrotel, Inc.

Sprint Communications Company, LP

Stratus Networks, Inc. fka Access2Go, Inc.

TDS Long Distance Corporation

Telecare, Inc.

Telecom Management, Inc., dba Pioneer Telephone

Telecom North America, Inc.

Televergence Solutions, Inc.

Telrite Corporation dba Life Wireless

Three River Telco dba Three River Long Distance

TNCI Operating Company, LLC

Toly Digital Networks, Inc.

Total Access Telecom, Inc.

Total Call International, Inc.

Total Holdings, Inc. dba GTC Communications

Touchtone Communications, Inc.

TTI National, Inc.

TW Telecom Data Services, LLC

U. S. Telecom Long Distance, Inc.

USA Digital Communications, Inc.

Valley Telecommunications Cooperative Association, Inc.

Value-Added Communications, Inc.

Velocity The Greatest Phone Company Ever, Inc.

Verizon Enterprise Solutions, LLC

Verizon Long Distance, LLC

Verizon Select Services Inc.

Voicecom Telecommunications, LLC

WDT World Discount Telecommunications Co.

Wiltel Communications, LLC

WiMacTel, Inc.

Windstream Communications, Inc.

Windstream KDL, Inc.

Windstream NORLIGHT, Inc.

Windstream NTI, Inc.

Working Assets Funding Service, Inc.

X2Comm, Inc. dba DC Communications

XO Communications Services, LLC

OPERATOR SERVICE COMPANIES

1 800 Collect, Inc. dba Simple Billing Solutions

CenturyLink Public Communications, Inc.

Consolidated Telecom, Inc.

Custom Teleconnect, Inc.

Global Tel*Link Corporation

Inmate Calling Solutions, LLC

Intellical Operator Services, Inc.

Lattice Incorporated

Legacy Long Distance International, Inc.

MCI Communications Services, Inc.

MCImetro Access Transmission Services. LLC

Network Communications International Corp a/k/a 1800Call4Less

Network Operator Services, Inc.

Pay Tel Communications, Inc.

Reliance Telephone

Sancom, Inc.

Securus Technologies, Inc.

Valley Telecommunications Cooperative Association, Inc.

Value-Added Communications, Inc.

WiMacTel, Inc.

COMPETITIVE LOCAL EXCHANGE COMPANIES

321 Communications, Inc.

365 Wireless, LLC

Access Point, Inc.

ACN Communication Services, Inc.

Airus, Inc. (fka IntelePeer, Inc.)

ANPI Business, LLC

AT&T Corp.

Avera Communications, LLC

Bandwidth.com CLEC, LLC

BCN Telecom, Inc.

BEK Communications Cooperative

BellSouth Long Distance, Inc.

Broadview Networks, Inc.

Broadvox-CLEC, LLC

BT Communications Sales, LLC

Budget PrePay, Inc. dba Budget Phone

BullsEye Telecom, Inc.

Common Point, LLC

Comtech21, LLC.

Consolidated Communications Networks, Inc.

Crexendo Business Solutions Inc.

Crystal Communications, Inc.

Dakotacomm, LLC

dishNET Wireline, LLC

EarthLink Business, LLC

EnTelegent Solutions, Inc.

FiberComm LC

France Telecom Corporate Solutions, LLC

Granite Telecommunications, LLC

Hypercube Telecom, LLC

IDT America, Corp.

inContact, Inc.

iNetworks Group, Inc.

Interstate Telecommunications Coopertive, Inc.

Ionex Communications North, Inc.

IXC Holdings, Inc. dba Telekenex

Knology of the Black Hills, LLC dba WOW! Internet, Cable and Phone

Knology of the Plains dba WOW! Internet, Cable and Phone

Level 3 Communications, LLC

Long Lines Metro, LLC

Matrix Telecom, Inc. dba Matrix Business Tech, Trinsic Comm, Excel

Telecom, VarTec Telecom

MCC Telephony of the Midwest, LLC

MCImetro Access Transmission Services, LLC

McLeodUSA Telecommunications Services, LLC

MegaPath Corporation

Metropolitan Telecommunications of South Dakota, Inc. (MetTel)

Midcontinent Communications

Midstate Telecom

Mitel NetSolutions, Inc.

Mobilitie, LLC

Momentum Telecom, Inc.

Native American Telecom - Pine Ridge, LLC

Native American Telecom, LLC

Neutral Tandem-South Dakota, LLC

Northern Valley Communications

NOS Communications, Inc.

Onvoy, Inc.

OrbitCom. Inc.

QuantumShift Communications, Inc.

Qwest Communications Company, LLC dba CenturyLink, QCC

Sage Telecom Communications, LLC

Sancom, Inc.

South Dakota Network, LLC

Spectrotel, Inc.

TC Systems Inc.

Teleport Communctions America, LLC

TNCI Operating Company, LLC

TW Telecom Data Services, LLC

Usa Digital Communications, Inc.

Velocity The Greatest Phone Company Ever, Inc.

Windstream KDL, Inc.

Windstream NTI, Inc.

XO Communications Services, LLC

YMax Communications Corp.

LOCAL TELEPHONE COMPANIES

<u>Independents</u>

Cheyenne River Sioux Tribe Telephone

Clarity Telecom, LLC dba Vast Broadband

Ft. Randall Telephone Company

Jefferson Telephone, LLC

Kennebec Telephone Company, Inc.

Knology Community Telephone, Inc., dba WOW! Internet, Cable and Phone

Qwest Corporation, dba CenturyLink QC

RC Communications, Inc.

Western Telephone Company

Municipals

Beresford Municipal Telephone Company

City of Brookings Utilities Telephone Division, dba Swiftel Communications

City of Faith Municipal Telephone Company

Cooperatives

Alliance Communications Cooperative, Inc.

Golden West Telecommunications Cooperative, Inc.

Interstate Telecommunications Cooperative, Inc. (ITC)

James Valley Telecommunications

TrioTel Communications, Inc.

Midstate Communications, Inc.

Roberts County Telephone Cooperative Association

Santel Communications Cooperative, Inc.

Valley Telecommunications Cooperative Association, Inc.

Venture Communications Cooperative, Inc.

West River Cooperative Telephone Co.

Foreign Exchange Carriers

Citizens Telecommunications of Minnesota, Inc.

Consolidated Telcom

Dickey Rural Telephone Cooperative

Farmers Mutual Telephone Company

Great Plains Communications

Heartland Telecommunications Co. of Iowa

Northeast Nebraska Telephone Company

Red River Rural Telephone Association

RT Communications Inc.

Three River Telco

Valley Telephone Co.

West River Telecommunications Cooperative

MISCELLANEOUS TELECOMMUNICATIONS COMPANY

South Dakota Network, LLC, dba SDN Communications

WIRELESS COMPANIES

(Known by the PUC to be doing business in South Dakota)

365 WIRELESS, LLC

Airus, Inc. (fka IntelePeer, Inc.)

Alliance Communications Cooperative, Inc.

AltaWorx, LLC

American Messaging Services, LLC

AmeriVision Communications

AmeriVision Communications, Inc.

BCN Telecom, Inc.

Blue Jay Wireless, LLC

Boomerang Wireless, LLC

Budget PrePay, Inc., dba Budget Phone

BYO Wireless, LLC

Cellular Inc. Network Corp.

City of Brookings

Consumer Cellular, Inc.

Cricket Communications, Inc.

Cricket Wirless, LLC (fka AIO Wireless, LLC)

Defense Mobile Corporation

Enhanced Communications Group

EOS Mobile Holdings, LLC

Flash Wireless, LLC

Garmin USA, Inc.

Globalinx enterprises, Inc. (fka Tri-M Communications, Inc.)

Golden Line Telemanagement, Inc.

Golden West Technologies, Inc.

Granite Telecommunications, LLC

iCore Networks, Inc.

Ionex Communications North, Inc.

Iowa Wireless Services, LLC, dba iwireless

i-Wireless, LLC

IXC Holdings, Inc. dba Telekenex

James Valley Wireless

Kajeet, Inc.

KDDI America, Inc.

MCImetro Access Transmission Services, LLC

Mitel NetSolutions, Inc.

NetZero Wireless, Inc.

New Cingular Wireless PCS, LLC, dba AT&T Mobility

Nextel West Corp.

NPCR, Inc.

OnStar, LLC

PNG Telecommunications, Inc.

Puretalk Holdings, LLC

Ready Wireless, LLC

Rural Cellular Corp.

Sage Telecom Communications, LLC

S-Net Communications, Inc.

Soehl Electronics, Inc.

Sprint Spectrum, LP

TDS Long Distance Corporation

Telecom Management, Inc. dba Pioneer Telephone

Telrite Corporation

Tempo Telecom, LLC

Ting, Inc.

T-Mobile Central LLC, dba T-Mobile

Total Call Mobile, Inc.

TrioTel Communications, Inc.

Truphone, Inc.

TW Telecom Data Services, LLC

Valley Telecommunications Cooperative Association, Inc.

Velocity The Greatest Phone Company Ever, Inc.

Verizon Enterprise Solutions, LLC

Verizon Long Distance, LLC

Virgin Mobile USA, LP

Western Communications, Inc.

Working Assets Funding Service, Inc.

WWC License, LLC

Ztar Mobile, Inc.