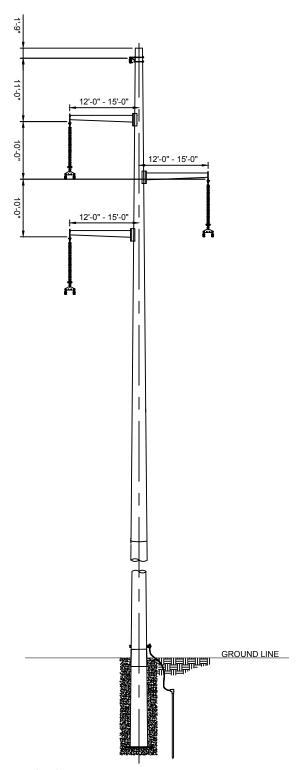
BURNS & McDONNELL ENGINEERING COMPANY, INC 2017 COPYRIGHT ©





date

NOTES:

1. DIMENSIONS AND GENERAL CONFIGURATION SHOWN ARE BASED ON PRELIMINARY DESIGN INFORMATION AND ARE SUBJECT TO MINOR VARIATIONS IF REQUIRED DURING DETAILED DESIGN.

ISSUED FOR SD PUC

APPLICATION

description

JPC

ckd

McDONNELL.
0400 WARD DARKWAY KANCAC CITY MO 6444

9400 WARD PARKWAY, KANSAS CITY, MO 64114

PROJECT 98748

9/6/2017 designed M. PEPICH

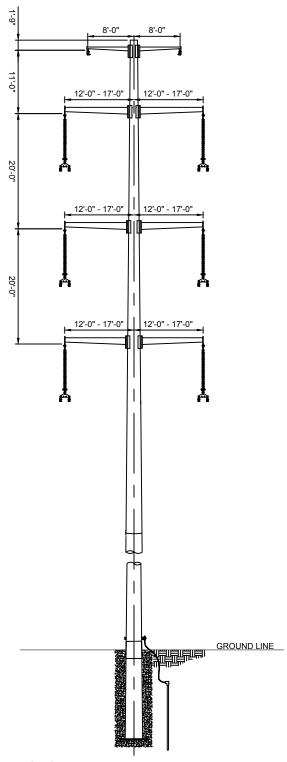
detailed M. PEPICH checked A. OVERSCHMIDT CROWNED RIDGE WIND, LLC 700 UNIVERSE BLVD. JUNO BEACH, FL 33408

CROWNED RIDGE 1 230kV T/L PROJECT EXHIBIT DRAWING TYPICAL STRUCTURE LAYOUT MONOPOLE TANGENT

SINGLE-CIRCUIT OPTION

drawing	sheet	rev.
CR1-00946	1	Α

THIS DOCUMENT IS PRELIMINARY IN NATURE AND IS NOT A FINAL, SIGNED AND SEALED DOCUMENT.



NOTES

date

1. DIMENSIONS AND GENERAL CONFIGURATION SHOWN ARE BASED ON PRELIMINARY DESIGN INFORMATION AND ARE SUBJECT TO MINOR VARIATIONS IF REQUIRED DURING DETAILED DESIGN.

ISSUED FOR SD PUC

APPLICATION

description

JPC

ckd

McDONNELL.
0400 WARD PARKWAY KANSAS CITY MO 64114

9400 WARD PARKWAY, KANSAS CITY, MO 6411

PROJECT 98748

9/6/2017 designed M. PEPICH detailed
M. PEPICH
checked
A. OVERSCHMIDT

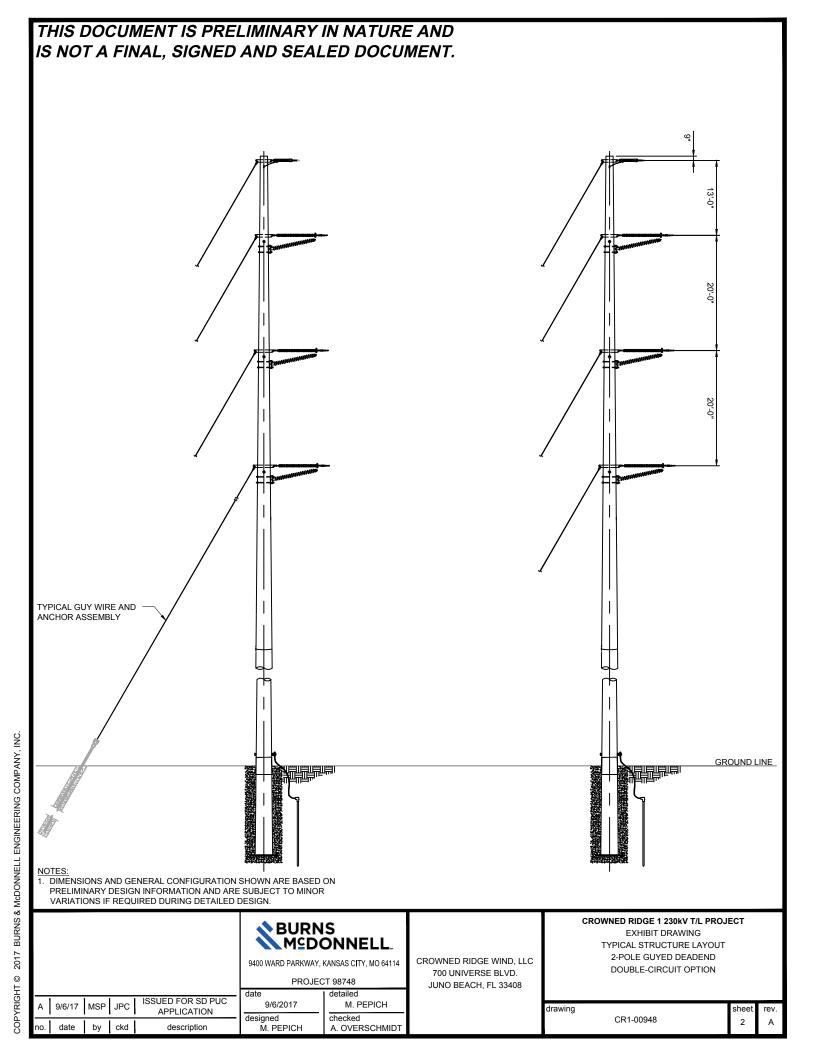
CROWNED RIDGE WIND, LLC 700 UNIVERSE BLVD. JUNO BEACH, FL 33408 CROWNED RIDGE 1 230kV T/L PROJECT
EXHIBIT DRAWING
TYPICAL STRUCTURE LAYOUT
DOUBLE-CIRCUIT MONOPOLE TANGENT
DOUBLE-CIRCUIT OPTION

drawing sheet rev.
CR1-00946 2 A

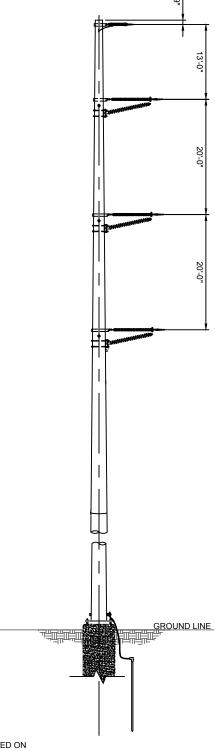
COPYRIGHT © 2017 BURNS & McDONNELL ENGINEERING COMPANY, INC.

COPYRIGHT © 2017 BURNS & MCDONNELL ENGINEERING COMPANY, INC.

COPYRIGHT @ 2017 BURNS & McDONNELL ENGINEERING COMPANY, INC.







date

NOTES.

1. DIMENSIONS AND GENERAL CONFIGURATION SHOWN ARE BASED ON PRELIMINARY DESIGN INFORMATION AND ARE SUBJECT TO MINOR VARIATIONS IF REQUIRED DURING DETAILED DESIGN.

ISSUED FOR SD PUC

APPLICATION

description

JPC

ckd

♦ BURNS
MCDONNELL.

9400 WARD PARKWAY, KANSAS CITY, MO 64114

PROJECT 98748

9/6/2017 designed M. PEPICH detailed M. PEPICH checked A. OVERSCHMIDT CROWNED RIDGE WIND, LLC 700 UNIVERSE BLVD. JUNO BEACH, FL 33408

CROWNED RIDGE 1 230kV T/L PROJECT EXHIBIT DRAWING TYPICAL STRUCTURE LAYOUT MONOPOLE SELF-SUPPORTED DEADEND SINGLE-CIRCUIT OPTION

drawing CR1-0094

	sheet	rev.
49	1	Α